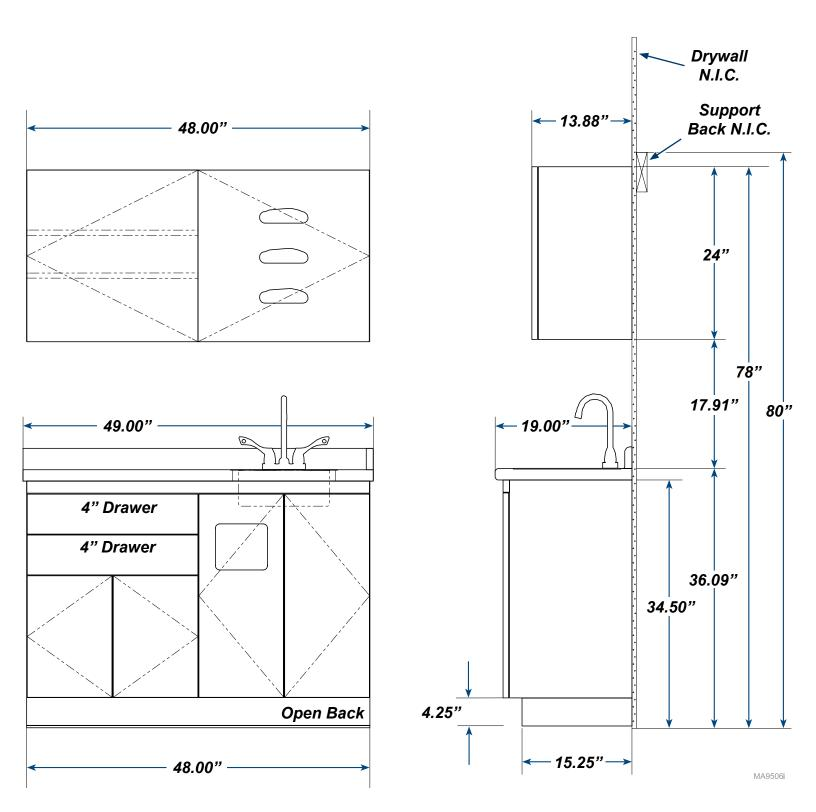
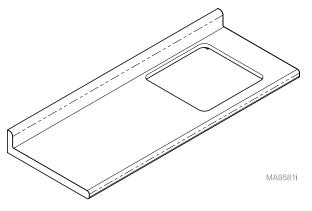
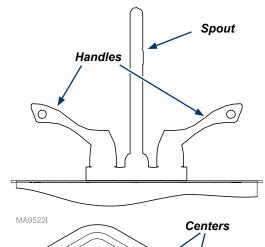


Specifications: *E1 - Synthesis™ Casework Collection*







Exam - E1

 Powdercoated 18 gauge cold rolled steel; multi-piece shell and frame design; riveted and press joined (Tog-L-Loc®)

Door Construction:

- Front/Back: 12 Mil. Seamless polymer-covered front; melamine back (Frost in color).
- Core: 45 lb. LEED IEQ compliant MDF board, 3/4 inch thick.
 All composite wood material to meet CARB P2 emission std of CARB reg. 91320.2.
- Hinges: Manufacturer's standard Blum®, concealed, selfclosing, 110 deg. opening, nickel-plated metal, clip-on mount, three adjustment points.
- Pulls: 128 mm pull offering for Serenity.

Drawers:

- Deep Drawer Construction: One piece molded polystyrene drawer bodies w/rounded corners; (Frost color).
- File Drawer Construction: 18 gauge cold rolled steel frame; including suspended file system/bars.
- Front/Back: 12 Mil. Seamless polymer-covered front; melamine back (Frost in color).

Countertop:

Post Form Laminate

Sink / Faucet: CFT-3GS4WB-2

Manufacturer: Moen #8938

- Hole Deck Mount, 4" Centers (2)
- 4.31" Wristblade Handles
- 3.5" Swivel Gooseneck Spout

Drawers (continued):

- Core: 45 lb. LEED IEQ compliant MDF board, 3/4 inch thick. All composite wood material to meet CARB P2 emission std of CARB reg. 91320.2.
- Slide: Manufacturer's standard Accuride Aero (100 lb. capacity) ball bearing slides; Accuride Model 3832 (100 lb. capacity) for pullout writing surfaces and waste cans; and heavy duty Accuride Model 3640 (200 lb. capacity) slide for file drawers and heavy duty pull out shelves.
- Pulls: 128 mm pull offering for Serenity.

Adjustable Shelving:

 Powdercoated 18 gauge cold rolled steel, painted to match cabinet color; manufacturer's standard die cast zinc support clips.

Locks:

- Doors: Manufacturer's standard Timberline, individually mounted, cam style lock removable lock plug; locks keyed alike with two keys per lock.
- Drawers: Manufacturer's standard Timberline lock body with removable lock plug with 14 gauge cold rolled steel pivoting lock bar for central lock system; locks keyed alike with two keys per lock.

Accessories & Options (Countertops):

- Standard Laminate Countertops (Postform): LEED IEQ compliant particle board core. All composite wood material to meet CARB P2 emission std of CARB regulation 91320.2
 - Horizontal: High pressure laminate surfacing material is .045 inch thick, matte finish.
 - Plastic Laminate: Wilsonart; Formica®, as selected.