


Create a Space that Supports Better Function + Flow



When designing your space, consider how different elements impact staff efficiency in daily care. Cabinetry is more than a place to store supplies—it's foundational to how you work in your space.

Start your design journey by exploring cabinetry designed for animal care: Synthesis® Cabinetry withstands the rigors of veterinary environments, combining style, durability and veterinary-friendly features that can make it one of the easiest decisions you'll make.



Storage Designed for Veterinary Care

DURABLE

- Extend the life of your cabinetry with materials designed for the demands of veterinary care.
- Meet infection control standards with durable surfaces built for repeated cleaning.
- Protect your investment with meticulous craftsmanship built for years of dependable performance.

FLEXIBLE

- Grow and adapt your practice with modular cabinetry that reconfigures or expands as your needs change.
- Plan with confidence using personalized 3D renderings that help you visualize and optimize your space for today's demands and tomorrow's opportunities.

FUNCTIONAL

- Work more efficiently with supplies ergonomically positioned to streamline workflow.
- Support a quieter patient environment with soft-close latches and drawer pulls.
- Simplify cleaning with seamless drawers and door fronts that prevent liquids from seeping into crevices.

STYLISH

- Bring your vision to life with a wide selection of finishes, countertops and hardware options.
- Create an inviting, professional space with veterinary-friendly materials that are attractive, renewable and easy to maintain.



Leverage Clinical Design Expertise

Whether you are looking to integrate new technologies, improve workflow, or better utilize space, our clinical design experts can help.

Together, let's turn your dreams into reality by creating efficient

Together, let's turn your dreams into reality by creating efficient care areas throughout your facility.





TREATMENT AREA



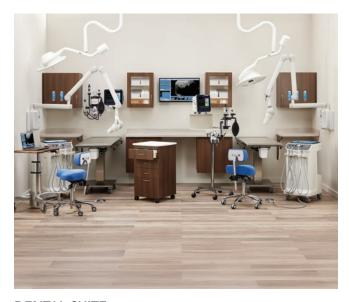
PHARMACY



INSTRUMENT PROCESSING



SURGERY SUITE



DENTAL SUITE



LAB

Built for Efficiency, Designed for You

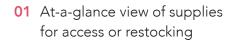


92% OF VETERINARY TECHNICIANS IN THE US ARE WOMEN¹, WITH AN AVERAGE HEIGHT OF 5' 4" TALL².

Synthesis® Wall-Hung Cabinetry positions supplies at the right height for women, eliminating the strain of accessing out-of-reach items. Instead of forcing staff to adapt, create a workspace designed specifically for them.









02 More access to available storage without having to lean



03 Reduce the need to bend when accessing lower items

^{1.} Data USA, "Veterinary Technician & Veterinary Assistant.", https://datausa.io/profile/cip/veterinary-technician-veterinary-assistant

^{2.} National Center for Health Statistics, "Anthropometric reference data for children and adults: United States, 2015–2018." January 202

Organize Supplies for Better Access

The right storage accessories can help organize supplies.

Angled flow-shelving provides better visibility and accessibility, even for items stored at the back of the cabinet. Stackable bins keep your most-used items within easy reach.













Simplify Cleaning + Disinfecting

Room cleaning and turnover are more effective when staff have wall-to-wall access for disinfection. Synthesis Wall-Hung Cabinetry opens floor space, helping staff maintain a safe, aseptic environment for patients.









- **01** Seamless polystyrene drawers are designed with rounded corners and one-piece construction to help contain spills and allow for easy cleaning.
- **03** The aseptic, sealed covered glide drawer design helps simplify cleaning, disinfection and maintenance.
- **O2** Seamless thermofoil panels are designed to resist spills, chemical degradation and delamination.
- **04** EPA-registered* antimicrobial pulls and biocidal surfaces can complement infection prevention measures.

*EPA registration numbers 85353-2 for pulls and 84542-7 for surfaces.

Invest in Built-to-Last Quality







- O1 The steel-on-steel construction design produces more durable cabinetry. Slide attachments and slides (A) are stronger than typical millwork drawers. Nutsert® rivet nuts strengthen door attachment points (B), eliminating hardware-to-substrate connection failures that occur in traditional steel-to-wood cabinetry.
- **02** Seamless doors and drawers are constructed using ³/₄" LEED® IEQ-compliant MDF board, sealed with thermofoil and melamine backing to resist moisture and reduce expansion or shrinkage.
- 03 A 4¼" tall toe kick allows physician seating to roll underneath cabinet doors and drawers while preventing damage to the cabinetry.







Synthesis Cabinetry is designed for flexibility, allowing you to configure (and reconfigure) elements to create a space that supports your team, regardless of how often your needs change. The images above show just a few examples of how Synthesis Cabinetry can be reconfigured to accommodate the changing needs of your facility.

Explore Planning + Design Resources

We can help make the planning and design of your space easier with helpful architectural resources all in one place. You and your architectural and design team will find Revit® files, technical drawings, approval numbers, dimensions, guidelines and more. Visit our Design Center at: midmark.com/design-center



Design a Healthy Environment


Our unique product attributes have been designed to assist you in obtaining credits within the LEED® family of rating systems. We choose to be proactive because we know that LEED contributes to healthy environments through improved air quality and we want to be your partner in the facilitation of a better working environment. Midmark cabinetry can contribute to specifier strategies and LEED credits that can impact building certification including water efficiency, construction waste management, material reuse, recycled content, local/regional materials and low-emitting materials. Please see the comprehensive list of credits below.

LEED Credits

BUILDING DESIGN AND CONSTRUCTION: NEW CONSTRUCTION V4, V4.1	LEED POINTS	BUILDING DESIGN AND CONSTRUCTION: NEW CONSTRUCTION V4, V4.1	LEED POINTS
WE Water Use Reduction 25%	1	WE Water Use Reduction 50%	6
WE Water Use Reduction 30%	2	MR Construction Waste Management 50%	1
WE Water Use Reduction 35%	3	MR Materials Reuse 30%	1
WE Water Use Reduction 40%	4	MR Materials Reuse 40%	2
WE Water Use Reduction 45%	5	EQ Low-Emitting Materials	Up to 3
INTERIOR DESIGN AND CONSTRUCTION: COMMERCIAL INTERIORS V4, V4.1	LEED POINTS	INTERIOR DESIGN AND CONSTRUCTION: COMMERCIAL INTERIORS V4, V4.1	LEED POINTS
WE Water Use Reduction 25%	2	MR Construction Waste Management: Diversion 50%	1
WE Water Use Reduction 30%	4		
WE Water Use Reduction 35%	6	MR Construction Waste Management: Waste Prevention	Up to 2
WE Water Use Reduction 40%	8		
WE Water Use Reduction 45%	10	MR Furniture + Furnishings Reuse 30%	1
WE Water Use Reduction 50%	12	MR 50% of Materials are reusable or recyclable	1
OPERATIONS AND MAINTENANCE: EXISTING BUILDINGS V4, V4.1	LEED POINTS	OPERATIONS AND MAINTENANCE: EXISTING BUILDINGS V4, V4.1	LEED POINTS
WE Water Use Reduction 10%	1	WE Water Use Reduction 25%	4
WE Water Use Reduction 15%	2	WE Water Use Reduction 30%	5
WE Water Use Reduction 20%	3	Solid Waste Management	2

1





Long before Whiskers and Paws Animal Hospital became a reality, Dr. Carrie Ellis and Dr. Kevin Rebrovich talked of becoming practice owners. Yet they had questions about designing the right facility for their needs. What would they need in a new space? How would it impact day-to-day care delivery?

Both doctors viewed cabinetry as a foundational decision impacting room layouts and workflow. In seeking cabinetry durable enough for the veterinary environment, they turned to Midmark where they soon realized that our clinical design expertise could help answer broader questions about designing for clinical care and efficiency.

By engaging early with Midmark clinical design experts to plan and create their dream facility, Doctors Ellis and Rebrovich were able to make more informed decisions about space design, equipment, storage and workflow.

Today, the Whiskers and Paws team is practicing in a beautiful new animal hospital that has fulfilled the dreams of Doctors Ellis and Rebrovich.



Carrie Ellis, DVM



Kevin Rebrovich, DVM

19

"The elevations Midmark provided, and seeing the spaces in three dimensions, made us feel much more comfortable with our design."



Kevin Rebrovich, DVMVeterinarian/Co-owner



DESIGNING THE SPACE

See how your space will look when furnished with cabinetry and equipment. Three-dimensional renderings created in our Midmark Design Software enable you to adjust equipment, explore different styles and finishes, discuss workflow needs, and design a space that meets your needs—before construction begins.

Let us help you design a space perfectly suited to you and your team.



Choose a Style that Complements your Unique Brand

Synthesis® Cabinetry offers a range of styling options—colors, finishes and more—so you can bring your unique vision to life. Whether you're designing a single space or an entire network of facilities, you'll create a cohesive look that reflects your brand.



Scan for more styles and finishes in our Synthesis Cabinetry Color Guide.

Styling options to create a custom look + feel

HANDLE STYLES



PANEL STYLES



^{*}EPA registration numbers 85353-2 for pulls and 84542-7 for surfaces.

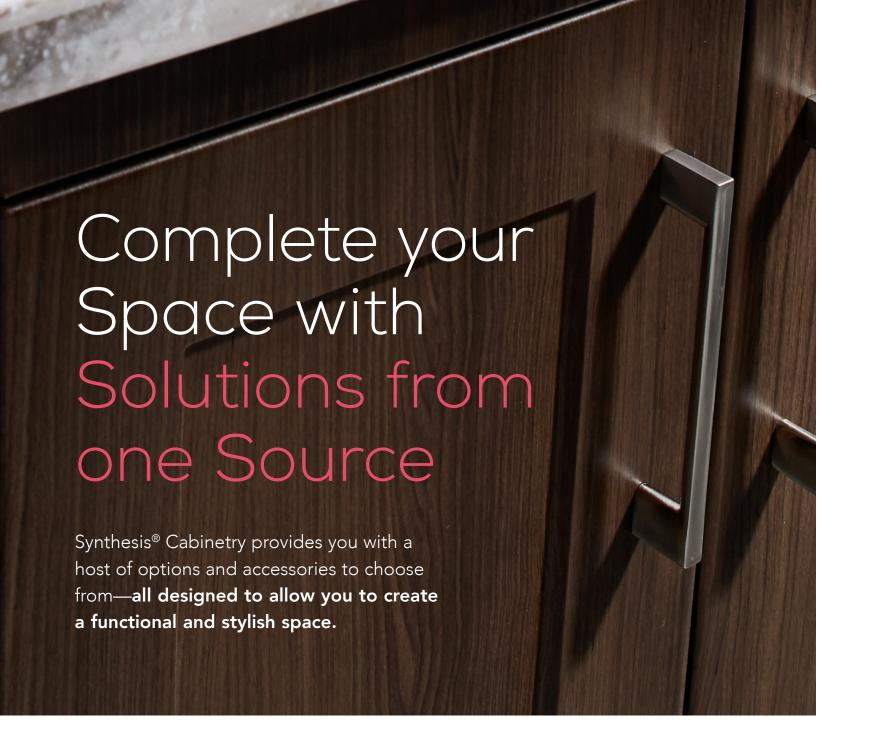
^{**}Cabinetry available in Pebble Grey or Pebble Grey PVC Free only. Renew handle insert color can be customized



COLOR OPTIONS



M = Metallic



SINKS + FAUCETS









Stainless

Solid Surface

Wrist Blade

CABINET OPTIONS









Treatment Chase

Tapmaster® Faucet Control

Plexi Doors

Sloping Tops









Treatment Tables

LED Task Lights

Procedure Carts

Digital Locks

Narcotics Cabinet

COUNTERTOPS



Solid Surface

Antimicrobial Solid Surface*





Laminate Self Edge

OTHER OPTIONS







Drawer Organizers

Storage Accessories

^{*}EPA registration numbers 85353-2 for pulls and 84542-7 for surfaces.



Designing better care®



CARB 93129.2 Phase 2 Compliant and TSCA Title VI Compliant

Midmark is an ISO 13485 and ISO 9001 Certified Company. Certain products are not included. See the complete list at: midmark.com/ISO

For more information, contact your authorized Midmark distributor or call:1.800.MIDMARK Outside the USA call: 1.937.526.3662 or visit our website: midmark.com

The color examples shown are the best representation of the original material. Actual color may vary slightly. We strongly recommend that you contact Midmark Customer Experience at 1.800.MIDMARK to request a sample before placing your order.

Nutsert is a registered trademark of Avdel UK Limited United Kingdom. Revit is a registered trademark of Autodesk, Inc. Tapmaster is a registered trademark of Tapmaster Incorporated Canada. LEED is a registered trademark of the US Green Building Council. No product can guarantee points. Points are cumulative for all effected materials for a LEED® project. For further information on LEED, please visit the USGBC website: usgbc.org. USGBC® and the related logo are trademarks owned by the U.S. Green Building Council® and are used with permission.

© 2025 Midmark Corporation, Versailles, Ohio USA Products subject to improvement changes without notice.

